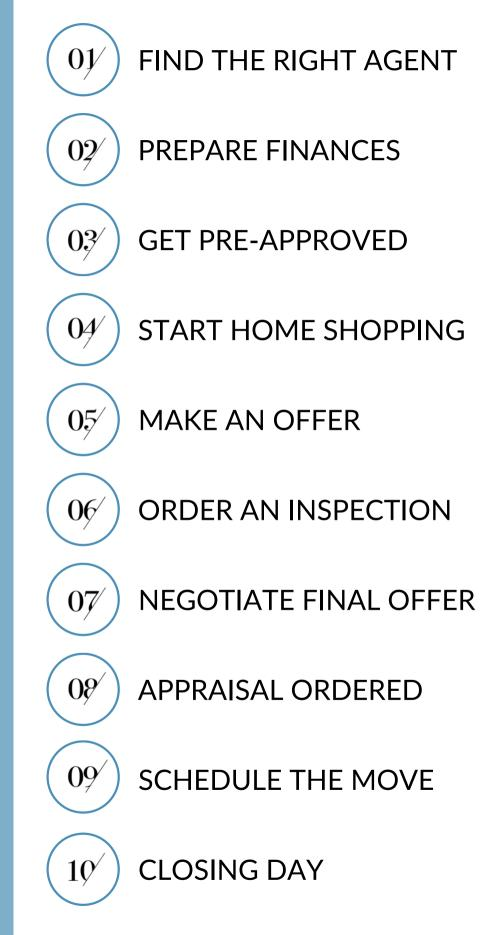
THE ROAD

A HOME BUYER'S GUIDE

704.237.0485| INFO@DAVIDHOFFMANREALTY.COM









HOME BUYING

STEP 1

GET PRE-APPROVED

- Meet with a lender
- Prepare your credit
 - Set a budget

STEP 2

MEET WITH YOUR AGENT

• Discuss budget

• Research area neighborhoods

• Set wants & needs

STEP 3

FIND YOUR HOME

Tour homes Adjust criteria if necessary

I.

STEP 4

MAKE AN OFFER

Research comps in the area
Work with your realtor to set up the best offer
Negotiations may occur

Negotiations may occu

STEP 5

OFFER SIGNED

- All negotiations are finished
 - Both parties have signed contract

STEP 6

INSPECTIONS

- Professional inspects the property
- Discovers issues that may need to be worked into the purchase agreement
 Negotiate repairs

STEP 7

APPRAISAL

• Professional ensures the property is worth the loan and purchase price you agreed to pay

STEP 8

TITLE COMMITMENT

• The title company will send you a title insurance policy for the property after closing

STEP 9

DOCUMENTS TO LENDER

• Make sure all requested docs are sent to your lender prior to closing

STEP 10

CLOSING

- Final walk-through
- Sign closing documents
 - Receive your keys



01/

FIND THE RIGHT AGENT

Buying a home is one of the most significant purchases in a lifetime. It is essential to have an experienced agent in your corner, always looking out for your best interest. A buyer agent's fiduciary responsibility is to represent the buyer and to ensure that they are protected.

After all, a seller has someone in their corner. A listing agent has an allegiance to the seller. Their goal is to get the seller top dollar for their home. There is incredible value in having someone working for YOUR best interests when buying a home.



GETTING YOU IN THE DOOR

We will narrow down the homes that fit your unique wants and needs and get you in the door! I look at dozens of homes every week, and I can help you identify potential problems within a home.

HANDLING CHALLENGING CONVERSATIONS

When repairs or changes in price need to be made, I will be your guide and handle requesting any repairs or changes in price to the sellers.

STAYING ON TOP OF THE PAPERWORK

Buying a home involves many types of documentation. I have the experience and knowledge to navigate real estate contracts. Ensuring that nothing is overlooked, and that you truly understand what a paper means before ever signing on the dotted line.

ON YOUR SIDE

A buyer's agent will represent your best interests. With a pulse on the local market and a sound understanding of how various amenities effect the value of a home, we will make sure we submit a competitive offer on the right house for you.

NEIGHBORHOOD EXPERT

We work daily in neighborhoods with inspectors, contractors, and negotiating with sellers. I have the market knowledge you need to get you the home of your dreams at the best price! Understanding the local real estate market is essential when it comes time to make an offer on a house.

PROBLEM SOLVER

We will work hard to protect all of your interests and take on any issues that may arise throughout the entire process. And we work tirelessly to make sure buying a home is a fun and stress-free process.

AFFORDABILITY

The seller typically pays the commission for both the seller's agent and the buyer's agent.





02

HOW MUCH HOUSE CAN YOU AFFORD?

Mortgage lenders recommend you do not buy a home that is more than 3 to 5 times your annual household income. If you are not purchasing a home with cash, you will need a mortgage preapproval provided by your mortgage lender. A lender will work with you to get a loan that meets your needs. Some buyers are concerned with keeping their monthly payments as low as possible, others want to make sure that their monthly payments never increase.

CHECK YOUR CREDIT

A mortgage requires a good credit score. You can improve your score by:

- Paying down credit card balances
- •Continuing to make payments on time
- •Avoid applying for a new credit card or car loan until you have been approved
- •Avoid making big purchases until you have been approved
- If possible, avoid job changes until you have been approved

SAVE CASH FOR A DOWN PAYMENT & OTHER EXPENSES

In order to make your dream of buying a home a reality, you will need to save cash for your down payment, earnest money, closing costs & home inspector.

•A Down Payment is typically between 3.5% & 20% of the purchase price

• Earnest Money is money you put down to show you're serious about purchasing a home. It's also known as a good faith deposit.

- Closing Costs for the buyer run between 2% & 5% of the loan amount
- •A Home Inspection costs \$300 to \$500

GET PRE-APPROVED

03

Being pre-approved, unlike being pre-qualified, means you've actually been approved by a lender for a specific loan amount. You will need to provide documented financial information (income, statements, assets, debt & credit reports etc.) to be reviewed & verified by the lender.

DAVID HOFFMAN



GETqualified

TYPE OF LOAN	CREDIT SCORE	DOWN PAYMENT
VALOAN	620	NO DOWN PAYMENT
USDA LOAN	620	NO DOWN PAYMENT
FHA LOAN	580+ 500-579	3.5% 10%
203K LOAN	640	3.5%
CONVENTIONAL 97	620	3%
CONVENTIONAL LOAN	640	5-20%

INCOMEqualifications

QUALIFYING INCOME

W-2 Income/Salary Income from part-time jobs Income from a second job Overtime & Bonuses Seasonal jobs Self-employed Income Alimony & child support (Documentation required)

NON-QUALIFYING INCOME

Income from the lottery Gambling Unemployment pay Single bonuses Non-occupying co-signer income Unverifiable income Income from rental properties

DAVID HOFFMAN

NEEDED ocuments

W2'S FROM THE PAST 2 YEARS 3 MONTHS WORTH OF PAY-STUBS BANK STATEMENTS (PAST 3 MONTHS) PREVIOUS 2 YEARS OF TAX RETURNS LIST OF YOUR DEBTS & ASSETS DIVORCE DECREE ADDITIONAL INCOME DOCUMENTS



04

START TOURING HOMES IN YOUR PRICE RANGE

Time to start shopping! We will take notes on all the homes we visit. It can be hard to remember all the details of each home, so take pictures or videos to help you remember each home, and review the notes you have written. Once we have found THE house for you, we will present an appropriate offer based on recent sales and current buyer activity in the area, as well as the value of the property in its current condition. Negotiations may take place after the offer is presented.

TIP

We will make sure to check every little detail of each house

- •Test the plumbing
- •Test the electrical system
- •Open and close the windows & doors to make sure they work properly

Evaluate the neighborhood and surrounding areas

- •Are the surrounding homes well maintained?
- •How much traffic is on the street?
- •Is it conveniently located to schools, shopping, restaurants, & parks?





WHEN TO MAKE AN OFFER:

So you have found THE house! Congrats! In today's market when the demand is higher than the amount of homes available it is important to act fast!

HOW MUCH TO OFFER:

We will sit down and look at recent sales and current buyer activity in the area, as well as the value of the property in its present condition. Putting all this information together, we will determine the price that you would like to offer.

SUBMITTING AN OFFER

There are some components to an offer that makes it more appealing to the sellers.

•Put Your Best Foot Forward

We will work together to discuss your options and create your very best offer. Depending on the circumstances, you may have only one chance to make a good impression.

•Put Down a Healthy Earnest Deposit

A large earnest money deposit shows the seller you are serious

Cash Talks

A transaction that is not dependent on receiving loan approval is more attractive to a seller

•Shorter Inspection Periods

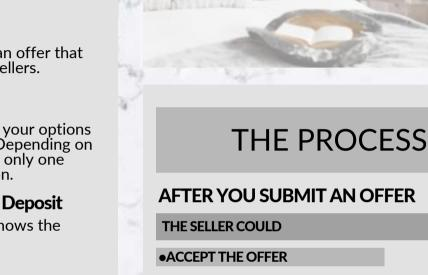
Try shortening the inspection period to 10 days

•Write the Seller a Letter

We will make your offer stand out by writing a personal letter to the seller, explaining why you fell in love with their home.

Offer to Close Quickly

Many sellers prefer to close within 30 days.



•DECLINE THE OFFER

This happens if the seller thinks your offer isn't close enough to their expectations to further negotiate.

•COUNTER-OFFER

A counter-offer is when the seller offers you different terms. If this happens, you can:

•ACCEPT THE SELLER'S COUNTER-OFFER

• DECLINE THE SELLER'S COUNTER-OFFER

•COUNTER THE SELLER'S COUNTER-OFFER

You can negotiate back and forth as many times as needed until you reach an agreement or someone chooses to walk away.

OFFER IS ACCEPTED - CONGRATS!

You will sign the purchase agreement and you are now officially under contract! This period of time is called the contingency period. Now inspections, appraisals, or anything else built into your purchase agreement will take place.



Due Diligence Fee And Earnest Money Deposit

DUE DILIGENCE FEE

- Paid directly to seller when offer is accepted
- Compensates seller for time home is off the market
- Due Diligence Period: Appraisal, Inspection, Survey, etc.
- Non-refundable

EARNEST MONEY DEPOSIT

- Paid to trust account (typically held by closing attorney) when offer is accepted.
- Protects seller from the buyer backing out of the deal
- Refundable up to Due Diligence Date

BOTH AMOUNTS ARE CREDITED TOWARDS PURCHASE AT CLOSING

ORDER AN

06⁄

During the inspection period, we will schedule an inspection with a reputable home inspector to do a thorough investigation of the home. Once this is complete, the inspector will provide us with a list of their findings. You can take the issues as-is or request the seller to address some or all of the findings. We will be mindful and reasonable on smaller items while being very cautious and vigilant of potentially significant issues.






APPRAISAL ORDERED

Your lender will arrange for a third party appraiser to provide an independent estimate of the value of the house you are buying. The appraisal lets all parties involved know that the price is fair. The loan file then moves on to the mortgage underwriter.

If approved you will receive your final commitment letter that includes the final loan terms & percentage rates.



07 NEGOTIATE FINAL OFFER

Issues typically arise after the home inspection, and those issues tend to result in another round of negotiations for credits or fixes.

1. Ask for credit for the work that needs to be done. Likely, the last thing the seller wants to do is repair work.

2. Think "big picture" and don't sweat the small stuff.

A tile that needs some caulking or a leaky faucet can easily be fixed. Repairs are still up for negotiation and perhaps a small credit would help with closing costs.

3. Keep your poker face.

The listing agent will be present during inspections and revealing your comfort level with the home could come back to haunt you in further discussions or negotiations.

Property Title Search

This ensures that the seller truly owns the property and that all existing liens, loans or judgments are disclosed.

Homeowner's Insurance

You'll need insurance for the new home before closing. This will protect against things like fire, storms, and flooding



og scheduling YOUR MOVE

AFTER SIGNING

- Finalize Home Mortgage
- •Schedule Home Inspection
- •Declutter! Sort through every drawer, closet, cupboard & shelf, removing items you no longer need or like.
- Donate or sell items that are in good condition
- •Get copies of medical records and store them with your other important documents
- •Create an inventory of anything valuable that you plan to move
- •Get estimates from moving companies

4 WEEKS TO MOVE

- Give 30 days notice if you are currently renting
- •Schedule movers/moving truck
- •Buy/find packing materials
- •START PACKING

3 WEEKS TO MOVE

- Arrange appraisal
- •Complete title search (Title company will do this)

2 WEEKS TO MOVE

- Secure Home Warranty
- •Get quotes for home insurance
- •Schedule time for closing
- •Contact utility companies (water, electric, cable)
- •Change address: mailing, subscriptions, etc.
- •Minimize grocery shopping
- Keep on packing

1 WEEK TO MOVE

- Obtain certified checks for closing
- •Schedule and attend a final walkthrough
- Finish packing
- Clean
- Pack essentials for a few nights in new home
- •Confirm delivery date with the moving company. Write directions to the new home, along with your cell phone number



10 closing day



Closing is when you sign ownership and insurance paperwork and you receive your new home's keys! Typically, closing takes four to six weeks. During this time, purchase funds are held in escrow, where your money is held safe until the transaction is complete.

CLOSING DISCLOSURE

Lenders are required to provide you with a closing disclosure, at least three days before closing. This will show you what your final loan terms and closing costs will be. You will have three days to review the statement. This is done to ensure that there are no surprises at the closing table. If there is a significant discrepancy between the loan estimate and the closing disclosure, we must notify your lender and title company immediately.

FINAL WALKTHROUGH

We will do a final walk through the home within 24 hours of closing to check the property's condition. This final inspection takes about an hour. We will make sure any repair work that the seller agreed to make has been done. We will be sure to:

- Make sure all appliances are working properly
- Run the water in all the faucets and check for any possible leaks
- Open and close garage doors with opener
- Flush toilets
- Run the garbage disposal and exhaust fans

CLOSING TABLE

Who will be there:

- Your agent
- The seller
- The seller's agent
- A title company representative
- Your loan officer
- Any real estate attorneys involved in the transaction

The closing typically happens at the title company. You will be signing lots of paperwork so get your writing hand warmed up! Some of the papers you will be signing include: the deed of trust, promissory note, and other documents

CLOSING COSTS

Closing costs can vary depending on your home's purchase price and where you are located. You can generally expect your closing costs to be around 3% to 4% of the home's sales price. These closing costs can sometimes be shared with the seller.

BRING TO CLOSING

- Government-issued photo ID
- Copy of the sales contract
- Homeowner's insurance certificate
- Proof of funds to cover the remainder of the down payment and your closing costs

RECEIVE YOUR KEYS

DAVID HOFFMAN

Congratulations! It was a lot of hard work but you are now officially homeowners!! Time to throw a party and get to know your new neighbors!



"David Hoffman Realty did an amazing job helping us to sell our home. They went above and beyond to keep us informed as to the market and ways to make our house look its best which is the reason it sold in 1 day. I would recommend them to anyone looking to sell or buy."

"Stop. Don't look any further in your search for the most reliable real estate firm. From start to finish the team at David Hoffman, yes you get a team of experts on your side, are there to make the process seamless."

"We HIGHLY recommend David Hoffman Group. Our agent helped us through every step of the home buying process. Unfortunately for her, we are extremely picky. Luckily for us, she is extremely patient and showed us 29 homes in both North and South Carolina. When we found the right house, she helped us put in a proper bid that landed us a beautiful house in a cul de sac, in a highly competitive market. We highly recommend the David Hoffman Group!" "Great team. Honest. Personable. Engaging. Smart. Always available. Can't say enough good things about the team. Great attention to detail, took the stresses out of the home buying experience."

"Our homebuying experience with David Hoffman Realty was yet again amazing. My husband sold his Ballantyne home with David Hoffman years ago and now that we've moved back to Charlotte from South Florida, he was certain he wanted us to solicit David Hoffman and his team to help us find our perfect home here in the Queen City."

"I would highly recommend The David Hoffmann Group when it's time to purchase a home. Being a first time home buyer was nerve racking for me but the entire team was so helpful throughout the entire process. Morning, day or night if I had a question and reached out to them, they were quick to help me with every need."

